ZANEEN.

BLISSY PORTABLE

D84052

GENERAL
Series: Blissy
Brand: Panzeri
Division: Design
Mounting Type: Portable
Mounting Location: Table
Subcategory: Table
PHYSICAL
Shape: Rectangle
Length (mm): 450
Length (in): 17 ³ / ₄
Width (mm): 190
Width (in): 7 ¹ / ₂
Height (mm): 430
Height (in): 17
Light Distribution: Omnidirectional
Weight (kg): 4.09
Weight (lbs): 9
Diffuser: Ivory Pleated Fabric Shade
Fixture Finish: Metallic Gray
Fixture Material: Metal / Cotton
ELECTRICAL
Number of Lamps: 1
Lamp Type: LED Retrofit
Lamp Shape: A19
Bulb Included: Bulb Not Included
Total Output Wattage (W): 8
Max. Wattage Per Lamp (W): 8
Lamp Base: E26
Input Voltage (V): 120

LED

OPTICAL

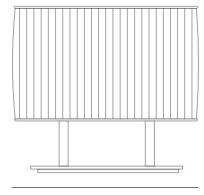
RATINGS AND CERTIFICATIONS

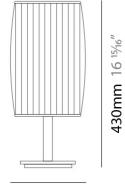
Upon Request: 277Vac / GU24

Certified By: CSA Certified to UL and CSA Standards IP rating: IP20

PROJECT TYPE NOTES QUANTITY DATE







450mm 17 11/16"

190mm 7 1/2"

Zaneen Group Inc. © 2024, T 1800-388-3382, F 416-247-9319, www.zaneen.com

Available for International specifications by adding 'INT' at the end of the existing Model #. For assistance on 'custom' specifications, contact zteam@zaneen.com.

D

In a constant effort to supply the best product, we reserve the right to change specifications or materials without notice. The most recent specification sheets are found at zaneen.com

Page 1/3

ZANEEN.

BLISSY PORTABLE

D84053

GENERAL Series: Blissy Brand: Panzeri Division: Design Mounting Type: Portable Mounting Location: Table Subcategory: Table PHYSICAL Shape: Rectangle Length (mm): 450 Length (in): 17 ³ / ₄ Width (mm): 190 Width (in): 7 ¹ / ₂ Height (in): 17 Light Distribution: Omnidirectional Weight (kg): 4.09 Weight (ks): 9 Diffuser: Ivory Pleated Fabric Shade Fixture Material: Metal / Cotton ELECTRICAL Number of Lamps: 1 Lamp Type: LED Retrofit Lamp Shape: A19 Bulb Included: Bulb Not Included Total Output Wattage (W): 15 Max. Wattage Per Lamp (W): 15 Lamp Base: E26 Input Voltage (V): 120 LED	
Brand: PanzeriDivision: DesignMounting Type: PortableMounting Location: TableSubcategory: TablePHYSICALShape: RectangleLength (mm): 450Length (in): $17\frac{3}{4}$ Width (mm): 190Width (in): $7\frac{1}{2}$ Height (mm): 430Height (in): 17Light Distribution: OmnidirectionalWeight (kg): 4.09Weight (lbs): 9Diffuser: Ivory Pleated Fabric ShadeFixture Material: Metal / CottonELECTRICALNumber of Lamps: 1Lamp Type: LED RetrofitLamp Shape: A19Bulb Included: Bulb Not IncludedTotal Output Wattage (W): 15Lamp Base: E26Input Voltage (V): 120	GENERAL
Division: Design Mounting Type: Portable Mounting Location: Table Subcategory: Table PHYSICAL Shape: Rectangle Length (mm): 450 Length (in): 17 $\frac{3}{4}$ Width (mm): 190 Width (in): 7 $\frac{1}{2}$ Height (mm): 430 Height (in): 17 Light Distribution: Omnidirectional Weight (kg): 4.09 Weight (kg): 4.09 Weight (lbs): 9 Diffuser: Ivory Pleated Fabric Shade Fixture Material: Metal / Cotton ELECTRICAL Number of Lamps: 1 Lamp Type: LED Retrofit Lamp Type: LED Retrofit Lamp Shape: A19 Bulb Included: Bulb Not Included Total Output Wattage (W): 15 Max. Wattage Per Lamp (W): 15 Lamp Base: E26 Input Voltage (V): 120	Series: Blissy
Mounting Type: PortableMounting Location: TableSubcategory: TablePHYSICALShape: RectangleLength (mm): 450Length (in): $1^{7}\frac{3}{4}$ Width (mm): 190Width (mm): 430Height (mm): 430Height (in): 17Light Distribution: OmnidirectionalWeight (kg): 4.09Weight (lbs): 9Diffuser: Ivory Pleated Fabric ShadeFixture Material: Metal / CottonELECTRICALNumber of Lamps: 1Lamp Type: LED RetrofitLamp Shape: A19Bulb Included: Bulb Not IncludedTotal Output Wattage (W): 15Lamp Base: E26Input Voltage (V): 120	Brand: Panzeri
Mounting Location: TableSubcategory: TablePHYSICALShape: RectangleLength (mm): 450Length (in): $17^{\frac{3}{4}}$ Width (mm): 190Width (in): $7^{\frac{1}{2}}$ Height (mm): 430Height (in): 17Light Distribution: OmnidirectionalWeight (kg): 4.09Weight (lbs): 9Diffuser: Ivory Pleated Fabric ShadeFixture Material: Metal / CottonELECTRICALNumber of Lamps: 1Lamp Type: LED RetrofitLamp Shape: A19Bulb Included: Bulb Not IncludedTotal Output Wattage (W): 15Lamp Base: E26Input Voltage (V): 120	Division: Design
Subcategory: Table PHYSICAL Shape: Rectangle Length (mm): 450 Length (in): 17 ³ / ₄ Width (mm): 190 Width (in): 7 ¹ / ₂ Height (mm): 430 Height (in): 17 Light Distribution: Omnidirectional Weight (kg): 4.09 Weight (kg): 9 Diffuser: Ivory Pleated Fabric Shade Fixture Material: Metal / Cotton ELECTRICAL Number of Lamps: 1 Lamp Type: LED Retrofit Lamp Shape: A19 Bulb Included: Bulb Not Included Total Output Wattage (W): 15 Lamp Base: E26 Input Voltage (V): 120	Mounting Type: Portable
PHYSICALShape: RectangleLength (mm): 450Length (in): $17 \frac{3}{4}$ Width (mm): 190Width (in): $7 \frac{1}{2}$ Height (mm): 430Height (in): 17Light Distribution: OmnidirectionalWeight (kg): 4.09Weight (kg): 9Diffuser: Ivory Pleated Fabric ShadeFixture Material: Metal / CottonELECTRICALNumber of Lamps: 1Lamp Type: LED RetrofitLamp Shape: A19Bulb Included: Bulb Not IncludedTotal Output Wattage (W): 15Lamp Base: E26Input Voltage (V): 120	Mounting Location: Table
Shape: Rectangle Length (mm): 450 Length (in): 17 ³ / ₄ Width (mm): 190 Width (in): 7 ¹ / ₂ Height (mm): 430 Height (in): 17 Light Distribution: Omnidirectional Weight (kg): 4.09 Weight (kg): 4.09 Weight (lbs): 9 Diffuser: Ivory Pleated Fabric Shade Fixture Material: Metal / Cotton ELECTRICAL Number of Lamps: 1 Lamp Type: LED Retrofit Lamp Shape: A19 Bulb Included: Bulb Not Included Total Output Wattage (W): 15 Max. Wattage Per Lamp (W): 15 Lamp Base: E26 Input Voltage (V): 120	Subcategory: Table
Length (mm): 450 Length (in): 17 ³ / ₄ Width (mm): 190 Width (in): 7 ¹ / ₂ Height (mm): 430 Height (in): 17 Light Distribution: Omnidirectional Weight (kg): 4.09 Weight (lbs): 9 Diffuser: Ivory Pleated Fabric Shade Fixture Material: Metal / Cotton ELECTRICAL Number of Lamps: 1 Lamp Type: LED Retrofit Lamp Type: LED Retrofit Lamp Shape: A19 Bulb Included: Bulb Not Included Total Output Wattage (W): 15 Max. Wattage Per Lamp (W): 15 Lamp Base: E26 Input Voltage (V): 120	PHYSICAL
Length (in): 17 $\frac{3}{4}$ Width (mm): 190 Width (in): 7 $\frac{1}{2}$ Height (mm): 430 Height (in): 17 Light Distribution: Omnidirectional Weight (kg): 4.09 Weight (kg): 4.09 Weight (lbs): 9 Diffuser: Ivory Pleated Fabric Shade Fixture Material: Metal / Cotton ELECTRICAL Number of Lamps: 1 Lamp Type: LED Retrofit Lamp Type: LED Retrofit Lamp Shape: A19 Bulb Included: Bulb Not Included Total Output Wattage (W): 15 Max. Wattage Per Lamp (W): 15 Lamp Base: E26 Input Voltage (V): 120	Shape: Rectangle
Width (mm): 190 Width (in): 7 ½ Height (mm): 430 Height (in): 17 Light Distribution: Omnidirectional Weight (kg): 4.09 Weight (lbs): 9 Diffuser: Ivory Pleated Fabric Shade Fixture Material: Metal / Cotton ELECTRICAL Number of Lamps: 1 Lamp Type: LED Retrofit Lamp Shape: A19 Bulb Included: Bulb Not Included Total Output Wattage (W): 15 Lamp Base: E26 Input Voltage (V): 120	Length (mm): 450
Width (in): 7 ½ Height (mm): 430 Height (in): 17 Light Distribution: Omnidirectional Weight (kg): 4.09 Weight (lbs): 9 Diffuser: Ivory Pleated Fabric Shade Fixture Material: Metal / Cotton ELECTRICAL Number of Lamps: 1 Lamp Type: LED Retrofit Lamp Shape: A19 Bulb Included: Bulb Not Included Total Output Wattage (W): 15 Max. Wattage Per Lamp (W): 15 Lamp Base: E26 Input Voltage (V): 120	Length (in): 17 ³ / ₄
Height (mm): 430 Height (in): 17 Light Distribution: Omnidirectional Weight (kg): 4.09 Weight (lbs): 9 Diffuser: Ivory Pleated Fabric Shade Fixture Material: Metal / Cotton ELECTRICAL Number of Lamps: 1 Lamp Type: LED Retrofit Lamp Shape: A19 Bulb Included: Bulb Not Included Total Output Wattage (W): 15 Max. Wattage Per Lamp (W): 15 Lamp Base: E26 Input Voltage (V): 120	Width (mm): 190
Height (in): 17 Light Distribution: Omnidirectional Weight (kg): 4.09 Weight (lbs): 9 Diffuser: Ivory Pleated Fabric Shade Fixture Material: Metal / Cotton ELECTRICAL Number of Lamps: 1 Lamp Type: LED Retrofit Lamp Shape: A19 Bulb Included: Bulb Not Included Total Output Wattage (W): 15 Max. Wattage Per Lamp (W): 15 Lamp Base: E26 Input Voltage (V): 120	Width (in): 7 ¹ / ₂
Light Distribution: Omnidirectional Weight (kg): 4.09 Weight (lbs): 9 Diffuser: Ivory Pleated Fabric Shade Fixture Material: Metal / Cotton ELECTRICAL Number of Lamps: 1 Lamp Type: LED Retrofit Lamp Shape: A19 Bulb Included: Bulb Not Included Total Output Wattage (W): 15 Max. Wattage Per Lamp (W): 15 Lamp Base: E26 Input Voltage (V): 120	Height (mm): 430
Weight (kg): 4.09 Weight (lbs): 9 Diffuser: Ivory Pleated Fabric Shade Fixture Material: Metal / Cotton ELECTRICAL Number of Lamps: 1 Lamp Type: LED Retrofit Lamp Shape: A19 Bulb Included: Bulb Not Included Total Output Wattage (W): 15 Max. Wattage Per Lamp (W): 15 Lamp Base: E26 Input Voltage (V): 120	Height (in): 17
Weight (lbs): 9 Diffuser: Ivory Pleated Fabric Shade Fixture Material: Metal / Cotton ELECTRICAL Number of Lamps: 1 Lamp Type: LED Retrofit Lamp Shape: A19 Bulb Included: Bulb Not Included Total Output Wattage (W): 15 Max. Wattage Per Lamp (W): 15 Lamp Base: E26 Input Voltage (V): 120	Light Distribution: Omnidirectional
Diffuser: Ivory Pleated Fabric Shade Fixture Material: Metal / Cotton ELECTRICAL Number of Lamps: 1 Lamp Type: LED Retrofit Lamp Shape: A19 Bulb Included: Bulb Not Included Total Output Wattage (W): 15 Max. Wattage Per Lamp (W): 15 Lamp Base: E26 Input Voltage (V): 120	Weight (kg): 4.09
Fixture Material: Metal / Cotton ELECTRICAL Number of Lamps: 1 Lamp Type: LED Retrofit Lamp Shape: A19 Bulb Included: Bulb Not Included Total Output Wattage (W): 15 Max. Wattage Per Lamp (W): 15 Lamp Base: E26 Input Voltage (V): 120	Weight (lbs): 9
ELECTRICAL Number of Lamps: 1 Lamp Type: LED Retrofit Lamp Shape: A19 Bulb Included: Bulb Not Included Total Output Wattage (W): 15 Max. Wattage Per Lamp (W): 15 Lamp Base: E26 Input Voltage (V): 120	Diffuser: Ivory Pleated Fabric Shade
Number of Lamps: 1 Lamp Type: LED Retrofit Lamp Shape: A19 Bulb Included: Bulb Not Included Total Output Wattage (W): 15 Max. Wattage Per Lamp (W): 15 Lamp Base: E26 Input Voltage (V): 120	Fixture Material: Metal / Cotton
Lamp Type: LED Retrofit Lamp Shape: A19 Bulb Included: Bulb Not Included Total Output Wattage (W): 15 Max. Wattage Per Lamp (W): 15 Lamp Base: E26 Input Voltage (V): 120	ELECTRICAL
Lamp Shape: A19 Bulb Included: Bulb Not Included Total Output Wattage (W): 15 Max. Wattage Per Lamp (W): 15 Lamp Base: E26 Input Voltage (V): 120	Number of Lamps: 1
Bulb Included: Bulb Not Included Total Output Wattage (W): 15 Max. Wattage Per Lamp (W): 15 Lamp Base: E26 Input Voltage (V): 120	Lamp Type: LED Retrofit
Total Output Wattage (W): 15 Max. Wattage Per Lamp (W): 15 Lamp Base: E26 Input Voltage (V): 120	Lamp Shape: A19
Max. Wattage Per Lamp (W): 15 Lamp Base: E26 Input Voltage (V): 120	Bulb Included: Bulb Not Included
Lamp Base: E26 Input Voltage (V): 120	Total Output Wattage (W): 15
Input Voltage (V): 120	Max. Wattage Per Lamp (W): 15
	Lamp Base: E26
LED	Input Voltage (V): 120
	LED

OPTICAL

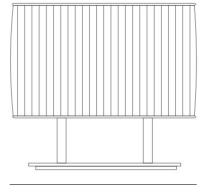
RATINGS AND CERTIFICATIONS

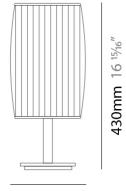
Cartified Dur CCA Cartified to LU and CCA Standards

Certified By: CSA Cert	tified to UL and CSA Standards	
IP rating: IP20		

PROJECT	
ТУРЕ	
NOTES	
QUANTITY	
DATE	







450mm 17 11/16"

190mm 7 1/2"

Zaneen Group Inc. © 2024, T 1800-388-3382, F 416-247-9319, www.zaneen.com

Available for International specifications by adding 'INT' at the end of the existing Model #. For assistance on 'custom' specifications, contact zteam@zaneen.com.

D

In a constant effort to supply the best product, we reserve the right to change specifications or materials without notice. The most recent specification sheets are found at zaneen.com

Page 2/3

LEGEND

↓	floor-mounted	¥	pivotable	\circledast	special LED (upon request) RGB, RGBW, tunable, gold+, meat+, art+, fashion+
7	wall and ceiling: recessed and surface mounted	U	rotating	0	warm dim / natural dimming LED
Î	ceiling-mounted and wall-mounted	æ	illuminate tilted	Ø	rechargeable battery powered
\rightarrow	wall-mounted	T	color of suspension cable	<u></u>	fixture with natural vivid LED (upon request)
Y	omni-directional light distribution		length of suspension cable	CRI	color rendering index
	direct light distribution	Δ	reflector degree selection	€К	color temperature
X	direct/indirect light distribution	s s	super spot	LM	lumen (luminous flux)
$\mathbf{\overline{\mathbf{Y}}}$	indirect light distribution	*	lens	LM	efficacy (lumens per watt)
	asymmetric light distribution	Ð	lens pack	UGR	Unified Glare Rating (UGR) range from 5-40
Ä	aura light distribution	0	shine ring	318	marine grade (AISI 316 stainless steel)
R	round wall or ceiling cut-out	\odot	integrated shine ring with diffuser	۲	walk on
5	square wall or ceiling cut-out	Ð	free individual colors 01-29		drive on
d d	the supplied jig specifies the cutout dimensions	Ċ	individual colors: 00 (free of charge), 01-25 (extra charge)	DSC	Dark Sky Compliance
(++)	minimum distance (meters) lamp - object	۲	luminaire part to be colored (F1)	Ġ	Americans with Disabilities Act (less than 4" off the wall located between 27"-84" from floor)
£	recessed depth		luminaire part to be colored (F2)		lamp protected against explosion
↓	ceiling thickness in mm		luminaire part to be colored (F3)		blown glass using traditional methods by master glass blower
	ceiling thickness selection		luminaire part to be colored (F4)	(ه)	acoustic material
	dimmable DP (phase), DV (0-10V), DD (dali), DS (step-dim)		luminaire part to be colored (F5)		protection class l, protection insulation
<u>с</u>	included or excluded LED driver/transformer/ control gear		color of 3-circuit adaptor		protection class II, protection insulation
У	separately switchable	\odot	indirect diffuser		ETL Certified to UL and CSA Standards
シリ	sensor	D	direct diffuser	c (UL) us	UL Certified to UL and CSA Standards
	remote control	\odot	ball-proof (upon request)	<u>ج</u>	CSA Certified to UL and CSA Standards
2	available upon request	0	accessory	2	Certified for North American Standards

IP RATING

IP20	protected against ingress of solid bodies greater than 12.5mm (finger)
IP33	protected against ingress of solid bodies greater than 2.5mm protected against sprays of water up to 60 degrees from the vertical (rain)
IP40	protected against ingress of solid bodies greater than 1mm (wire) no protection against the ingress of moisture
IP43	protected against ingress of solid bodies greater than 1mm (wire) protected against sprays of water up to 60 degrees from the vertical (rain)
IP44	protected against ingress of solid bodies greater than 1mm (wire) protected against water splashed from all directions
1954	protected against limited ingress of dust (wet rooms/covered outdoor areas) protected against water splashed from all directions
IP65	protected against ingress of dust protected against jets of water
IP66	protected against ingress of dust protected against powerful jets of water or heavy seas
IP67	protected against ingress of dust protected against immersion of water between 15cm - 1m for 30 minutes
IP68	protected against ingress of dust protected against immersion of water under pressure for long periods

IK RATING

КОТ	protected against 0.14 joules impact (equivalent to 0.25kg mass dropped from 56mm above the surface)
КО2	protected against 0.2 joules impact (equivalent to 0.25kg mass dropped from 80mm above the surface)
КОЗ	protected against 0.35 joules impact (equivalent to 0.25kg mass dropped from 140mm above the surface)
КО4	protected against 0.5 joules impact (equivalent to 0.25kg mass dropped from 200mm above the surface)
КО5	protected against 0.7 joules impact (equivalent to 0.25kg mass dropped from 280mm above the surface)
КОб	protected against 1 joules impact (equivalent to 0.25kg mass dropped from 400mm above the surface)
IK07	protected against 2 joules impact (equivalent to 0.5kg mass dropped from 400mm above the surface)
КОВ	protected against 5 joules impact (equivalent to 1.7kg mass dropped from 300mm above the surface)
КО9	protected against 10 joules impact (equivalent to 5.0kg mass dropped from 200mm above the surface)
К10	protected against 20 joules impact (equivalent to 5.0kg mass dropped from 400mm above the surface)